## SUP/IVOOD Architectural Lining Systems

## Workspace Solutions



Are you designing dynamic & agile workspaces where people love to work?

Discover office fit-out solutions that ...

- Embody the client's brand
- Promote collaboration
- Attract talent
- Maximize productivity.



#### www.supawood.com.au

#### **SUP**/WOOD





#### Receptions


Architectural linings create that first impression vital in business.







#### **SUP**/WOOD







SUPACOUSTIC sotted in Gloss White



#### **Board & Meeting Rooms**

These front-of-house spaces must reflect the corporate image and require excellent acoustics, a task ideally suited to SUPAWOOD's range of products.



#### **SUP**/WOOD








#### **Collaborative Work Spaces**

Create attractive, informal and agile work areas where staff can interact, collaborate and generate the innovation so essential to compete in the 21st Century business world.



#### SUP/IWOOD



www.supawood.com.au


### SUPAWOOD





#### **Breakout Areas & Lounges**

Laid-back meeting areas for staff to take a break, share a coffee, relax and unwind, and recharge their batteries while the subconscious tackles that thorny problem.



#### **SUP**/WOOD










## Breakout Areas & Lounges continued...



### **SUP**/WOOD








#### **Open-plan Work Areas**

Employers of choice know that even the most basic areas where the nitty gritty of the day's work is done can benefit from good looks and acoustics.



#### **SUP**/WOOD







Suspended Supaslat MAXI BEAM custom contoured in Light Tas Oak SL





# Circulation & Lobbies Areas

High traffic areas need linings which are durable and good looking.





SUPACOUSTIC in White SF





#### **Corporate Branding**

A brand is no longer just a logo over the door but something embodied throughout the fit-out. Corporate branding can be integrated throughout workplaces with the use of corporate colours schemes, integrated tag-lines and logos, bespoke linings and much more.

Supaslat MAXI BEAM in mixed profiles finished in Tasmanian Oak & white form a path on the ceiling as part of a themed workplace lounge/bar area

WAVE BLADE rippling water theme ceiling feature in Birch Plywood echoes

the workplace business



SUPACOUSTIC slotted walls in white & curved SUPALINE in high gloss red denote the corporate colours in the reception area

**Workspace Solutions** 

The dynamic global market requires businesses to evolve and transform at a faster pace than ever before. The modern office must now reflect these changes in the way we work and have become agile workspaces designed to support collaboration and maximize innovation.

Branding is no longer just a logo on the door but is translated by using themes throughout the whole physical setting in which an organisation transacts its business.

When creating aesthetically pleasing activity-base workspaces, the design consideration is to prioritise acoustics and ergonomics to ensure peoples' health, wellbeing and comfort.

Supawood products have been used in hundreds of dynamic office fit-out projects to enrich and contribute to achieving inspiring environments in which people love to work.

**SUPACOUSTIC** – Acoustic Panels. The perfect product to address noise reverberation with great looks. This combines aesthetic with the high acoustic performance and is suitable for both ceilings and walls. Patterns can be customised to suit the client's brand. Perfect for front of house meeting rooms.

**SUPASLAT** – Slatted Wall and Ceiling Panels. Great to transform any reception, collaborative or circulation space. Acoustic options available.

**Supasiat MAXI BEAMS** – Lightweight Beam System. Ideal for feature beam ceiling, wall or screen is required. This is a great option for semi-visual screens between receptions and the rest of the fitout, or between break-out spaces and the main office space.

**SUPATILE DIT** – Feature Drop-in Ceiling Tiles Ideal to address noise reverberation in open workspaces with style.

**SUPATILE SLAT** – Fully Accessible Slatted Ceiling Tiles. Easy to create distinctive breakout and collaboration spaces.

**WAVE BLADES** – Sculptured Features create free-flowing organic timber blade ceilings, perfect for adding WOW to a reception.

ALUCLICK - The Quick Click Beam. Ideal for exterior façade upgrades and interior features.

Supawood look forward to partnering with you to deliver your next dynamic, flexible and collaborative workspace fit-out. Supawood can adapt a solution to meet the unique needs of your next project with the experience from hundreds of similar projects.

Front cover photos: Left: WAVE BLADES in Birch Plywood Top right: Supaslat MAXI BEAM in Tasmanian Oak NTV

Bottom right: SUPACOUSTIC NCK floating ceiling in Plantation Oak NTV

Ph: AUS +61 1800 002 123 NZ: +64 (9) 887 3234 E: sales@supawood.com.au UK - Ph: +44 (0) 3307 00 00 40 E: sales@supawood.co.uk

#### SUPAWOOD