



CEWOOD

ACOUSTIC PANELS


SOUND PROFILE NRC 0.55 -0.80

CONTENTS	
Cewood in Use	02
Edge Options	05
Fibre Profile	06
Recommended Fixing Method	07
Compliance	07
Build Your Specification	08


Cewood panels are the ideal choice for the environmentally ambitious. Now you can create architectural places people love in harmony with sound, space, and sustainability. These innovative cementitious wood-fibre panels create calm inviting spaces, using sustainable practices that drive better environmental outcomes. They're available in a wide selection of sizes and natural hues.




ÉTÉ RESTAURANT FOOLSCAP STUDIO



VSBA BUNDLE A SCHOOLS - VIC ARM ARCHITECTURE



ONE SCHOOL GLOBAL GYMNASIUM WESTERN CEILINGS



© DECOR SYSTEMS 2022

PURRUNA SPENCER NEWTON CENTRE, SA HAMES SHARLEY



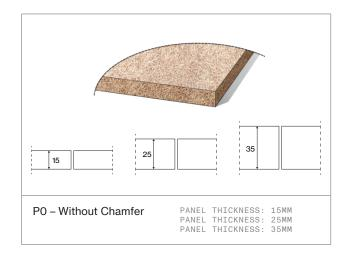
© DECOR SYSTEMS 2022

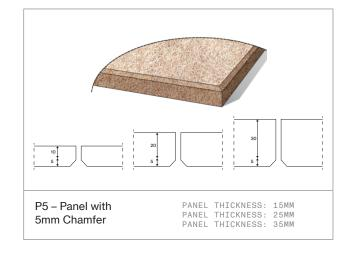
SKYE PRIMARY SCHOOL GYM, VIC AOA CHRISTOPHER PECK

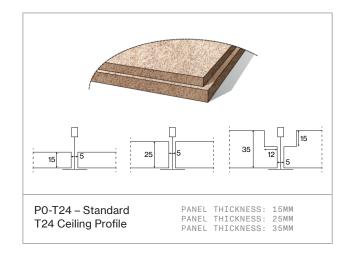
PG.6

CEWOOD OPTIONS

01- EDGE OPTIONS





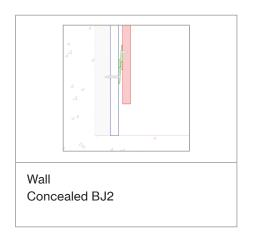


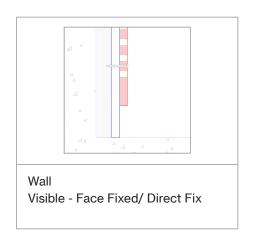
02 - FIBRE PROFILE





S – Super Fine, 1mm

03 - RECOMMENDED FIXING METHOD





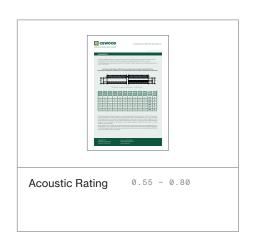




View the installation guidelines for each fixing system on online: decorsystems.com.au

04 - COMPLIANCE









View Certificates Online

*Environmental accreditations may vary depending on the exact specification.

CEWOOD © DECOR SYSTEMS 2022 PG.8

CEWOOD -BUILD YOUR SPECIFICATION

Complete the table and use the details in your project specification.

PRODUCT	CEWOOD	SUPPLIER	DECOR SYSTEMS - PH: 1800 835 035		
FIBER PROFILE	SUPER FINE, 1MM				
EDGE OPTION	(CHOOSE AN EDGE PROFILE FROM THE LIST ABOVE)				
COLOUR	NATURAL	RAL COLOUR	(ENTER RAL COLOUR CODE ABOVE)		
FIXING METHOD	WALL CONCEALED - BJ2	WALL VISIBLE - FACE FIXED/ DIRECT FIX	CEILING VISIBLE - FACE FIXED/DIRECT FIX	CEILING CEILING GRID - DROP-IN TILE	
JOINT	EXPRESS (RECOMMENDED)	BUTT JOINT			
EDGING	MATCHING	BLACK	N/A		
BIOPANEL ZAP-X	YES	NO			
DECORINSUL	YES	NO			
FIRE CERTIFICATION	CEWOOD COMES WITH A GROUP 1 FIRE RATING.				
NOTES					
	(ANY EXTRA INFORMATION YOU WOULD LIKE TO ADD?)				

Close collaboration between Decor Systems, the project architect and the client has taken place to develop this specification. Cewood cannot be substituted unless agreed by Architect and Acoustic Engineer.

Panels should be allowed to acclimatise on site for at least five days before installation. Decor Systems certificate # (Contact your Decor Systems project consultant for your individual project number) to be supplied upon completion.

Panel installation to be as per manufacturer's instructions and AS/NZS 2785. - Installation to be done by an approved ceiling and partition contractor.

Product guarantee to be 99 years as per Decor Systems guarantee. Please contact Decor Systems for your project specific completion number.

CEWOOD © DECOR SYSTEMS 2022 PG.7



DECORSYSTEMS.COM.AU

GET IN TOUCH

