

Shopdrawing service • Integrated acoustic options • Access panel options





# WAVE BLADES Sculptured Features

Wave Blades: when you need a special touch for a unique project.

Sculpted or contoured ceilings have always proved challenging for designers because of the complications of custom joinery. It's very laborious to document, and expensive to manufacture. Not anymore!

WAVE BLADES is the unique ceiling system that lets you quickly, easily and affordably design imaginative contoured wooden blade features. Now you can add that unique touch without going over-budget!

#### **Benefits**

- > Warm beauty of timber finishes and solid colours
- > Can be matched to acoustic panels, slats and beams
- > Acoustic options
- > Shop drawing service
- > Fire Group1 versions
- > 3 standard wall options
- > 3 standard ceiling options
- > Access panel options

#### **Easy installation**

Each blade has a concealed label identifying its unique location. Blades are delivered pre-finished and packed by area for easy installation. WAVE BLADES have a simple fixing system suitable for any approved partition contractor which minimises installation time.



### Standard options make it easy

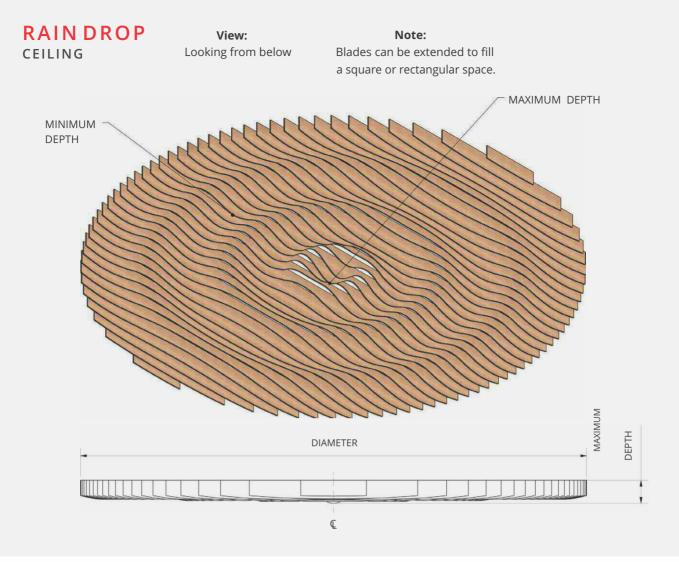
Choose one of three ceiling options or one of three wall options

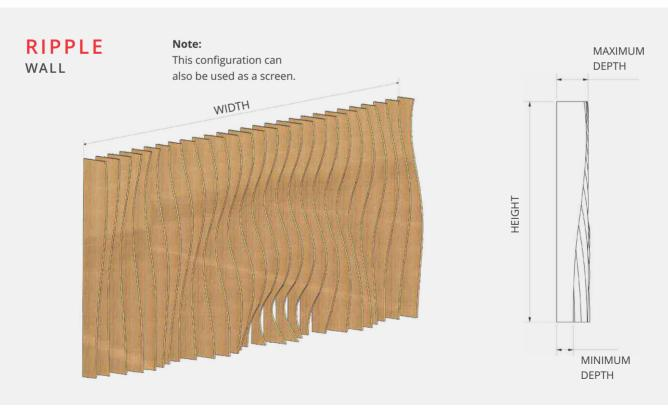
Just nominate a maximum and minimum depth and what centres you would like. Blades are standard at 18mm thick.

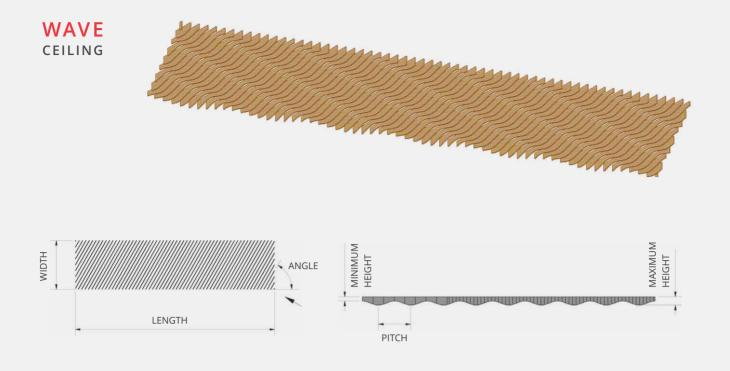
#### Recommended combinations:

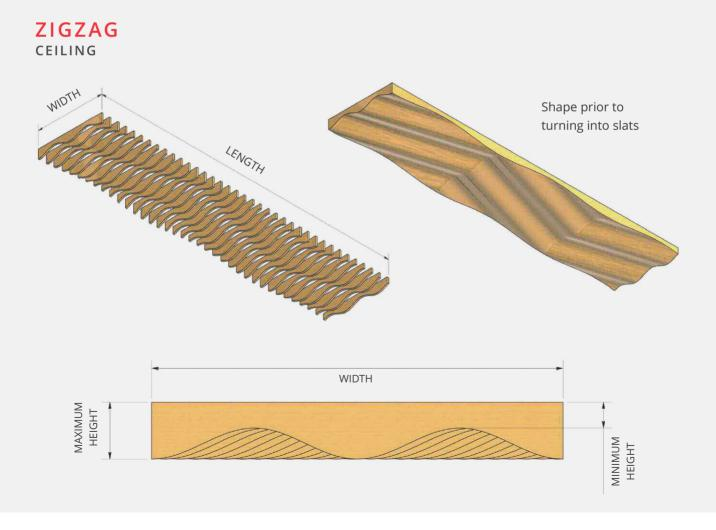
	Max Depth	Min Depth	Centres
Depth 1	290	140	200
Depth 2	390	190	250
Depth 3	590	290	400

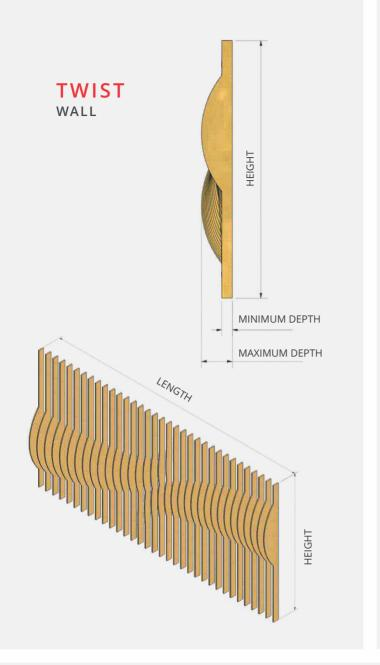


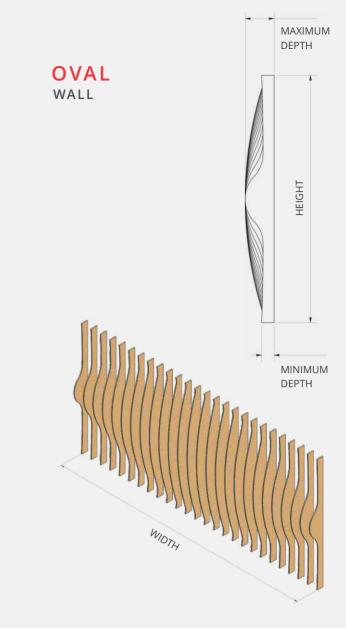


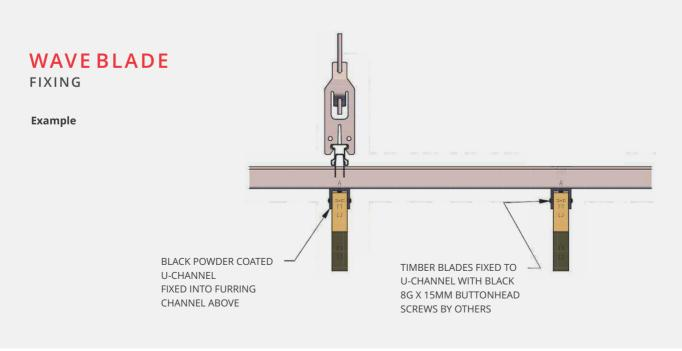












### Finishes and colours

# SUPMFINISH (SF) Concept Veneers & Colours

This laminate perfectly matches our panel and beam products. Group 1 Fire Retardant available even in slats and beams.

#### Available in the following finishing edges:







# SUPAVENEER (NTV) Natural Timber Veneer

Other species and more affordable veneers also available.

Available in the NTV as standard




# SUP/\COLOUR (SRC) Painted finish

Highly durable satin, high gloss and metallic finishes matched to any colour.



Available in the Supacolour as standard

### BIRCH PLYWOOD



Other custom finishes are also available

Please contact our customer service team on 1800 002 123.



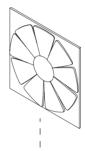
Three-step process for custom designs

Easier to achieve the end results than you think!



Image

Find an image you like or do a 2D drawing or sketch



**Z** 3D Shape

Model yourself in 3D or use our services



Individual Blades

Break 3D model into blades or use our services

Global technology and know-how. Local manufacturing and support.

SUPAWOOD are market-leading experts in lining and paneling systems. Contact us and find out how we can help bring your next project to exciting, vivid life.



Click here for our complete suggested Spec Wording



**SUPAWOOD HEAD OFFICE** 

Australasian Support & Manufacturing Aus: +61 1800 002 123 NZ: +64 (0) 9887 3234 sales@supawood.com.au **SUPAWOOD UK** 

UK & EU Support & Manufacturing +44 (0) 3307 00 00 30 sales@supawood.co.uk